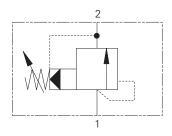
RV5-10 - Relief Valve

Spool, pilot operated 114 L/min (30 USgpm) • 350 bar (5000 psi) If you want to inquiry price, you can contact below:

Email: anna@cwlyautomation.com Tel: +86 136 67121125 whatsapp/ VK/ Telegram also available Company: CW Green Tech



Operation

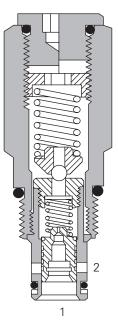
When the inlet pressure exceeds the setting of the valve, the pilot section opens, causing a small flow across the orifice in the main spool.

The subsequent pressure drop moves the spool against a light spring opening a ring of radial holes in the sleeve, allowing relief flow to tank.

Features

High accuracy of pilot operated design. Hardened working parts give long, reliable, trouble-free life. Cartridge construction for installation into your own manifold.

Sectional View



Performance Data

Ratings and Specifications	
Performance data is typical with fluid at 21,8 cSt (10)	5 SUS) and 49° C (120° F)
Typical application pressure (all ports)	350 bar (5000 psi)
Cartridge fatigue pressure (infinite life)	350 bar (5000 psi)
Rated flow	114 L/min (30 USgpm)
Internal leakage, port 1 to port 2	114 cc/min (7cu in/min @ 350 bar (5000 psi)
Cavity	C-10–2
Standard housing materials	Aluminum or steel
Temperature range	-40° to 120°C (-40° to 248°F)
Fluids	All general purpose hydraulic fluids such as: MIL–H–5606, SAE 10, SAE 20, etc.
Filtration	Cleanliness Code 18/16/13
Weight cartridge only	0,22 kg (0.48 lbs)
Seal kits – RV5	565803 Buna–N
	566086 Viton
– RV5A	565806 Buna–N
	889627 Viton

Viton is a registered trademark of E.I. DuPont

Pressure Override Curves

Description

Cartridge only Flow - L/min (21.8 cSt oil @ 49°C) Tank pressure = 0 20 40 60 80 100 0 4000 280 Α Inlet pressure - psi bar 3000 210 Inlet pressure В 2000 140 1000 70 0 0 A - 50 spring 30 5 10 15 20 25 0 B - 20 spring Flow - USgpm (105 SUS oil @ 120°F)





Where measurements are critical request certified drawings. We reserve the right to change specifications without notice.

RV5-10 - Relief Valve

Spool, pilot operated 114 L/min (30 USgpm) • 350 bar (5000 psi)

3G

6H

8H

6T

8T

*

**

H10H

2K10H

3/8" BSPP

SAE 6

SAE 8

SAE 6

SAE 8

SAE 10*

SAE 10**

See section J for housing details.

Model Code	RV5	(A) – 10 2 3	(V) – * 4 5	- (S) -	** - **/ 7 8	** - 00 9 10	
1 Function RV5 2 Cage seals BlankA 3 Size 10 4 Seal Material BlankV 5 Adjustment C F K S 6 Valve Housing Material	7 P Code	ort Size Port Size	Housing Num	ber		8 Cracking Pressure Range Note: Code based on pressure	
			Aluminum Light duty	Aluminum Fatigue rated	Steel Fatigue rated	in psi. 3 - 3,4-20 bar (50-300 psi)	
	0	Cartridge only	/		20 - 7-140 bar (100-2000 psi) 35 - 17-240 bar (250-3500 psi)		
	3B	3/8" BSPP	02-175462	-	_	50 - 35-350 bar (500-5000 psi)	
BlankS	2G	1/4" BSPP	-	876702	02–175102		

_

_

_

566151

876703

876700

876701

4997062-001

4997060-001

_

_

Bolt on, dual cross over relief valve package for Eaton H or T series motors

Bolt on, dual cross over relief valve package for Eaton 2000 series motors

(Note: Two cartridges are installed in this special housing, both are set to the same

crackpressurespecified in model Code position 9, maximum allowed setting is 210

bar (3000 psi), only available with RV5A option and aluminum housing.)

02-175103

02-175100

02-175101

_

_

9 Setting pressure Within ranges in 8 Blank - Normal factory setting at approximate mid-range. User requested settings in 3,45 bar (50 psi) steps, Coded as in the following examples: 10 - 70 bar (1000 psi) 10.5 - 72,4 bar (1050 psi)

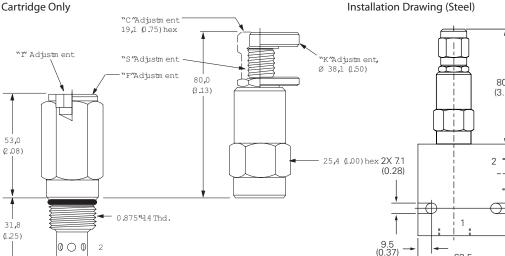
10 Special features 00 - None (Only required if valve has special features, omitted if "00.") SS - 316 Stainless Steel external components



WARNING

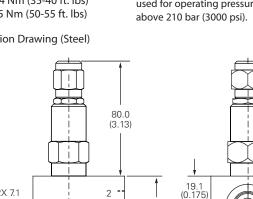
Aluminum housings can be used for

pressures up to 210 bar (3000 psi). Steel housings must be used for operating pressures



A - 47-54 Nm (35-40 ft. lbs) S - 68-75 Nm (50-55 ft. lbs) Installation Drawing (Steel)

Torque cartridge in housing



63.5 (2.50)

22.2

(0.87)

12.7 (0.5)



1

Dimensions

mm (inch)

53,0 (2.08)

31,8 (1.25)



Ø 15,82 (0.623)

Where measurements are critical request certified drawings. We reserve the right to change specifications without notice.

EATON Screw-In Cartridge Valves E-VLSC-MC001-E December 2009

63.5 (2.50)